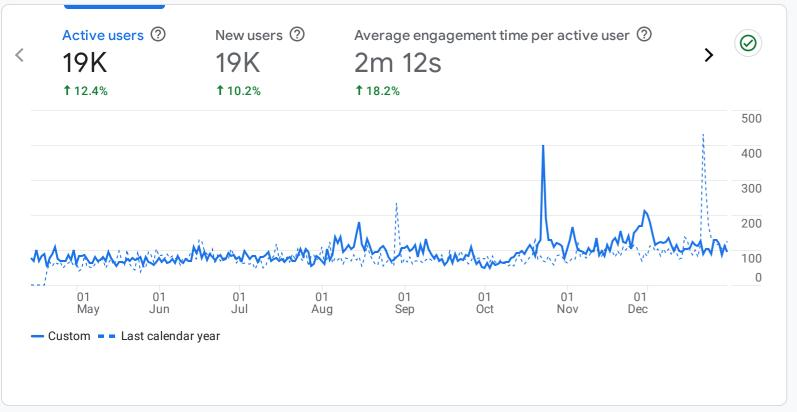
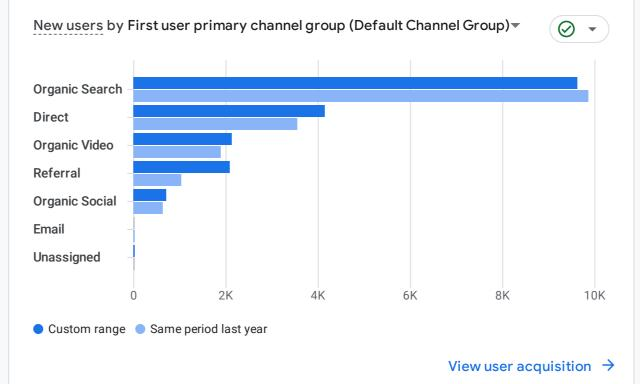
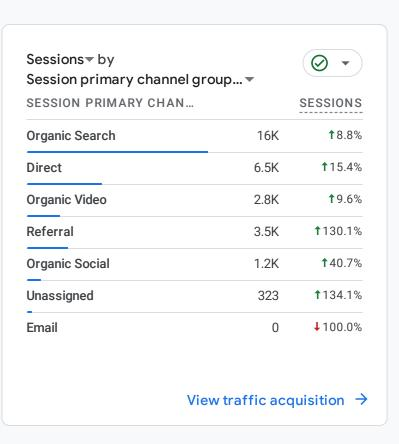
Custom Apr 14 - Dec 31, 2024 Compare: Apr 14 - Dec 31, 2023



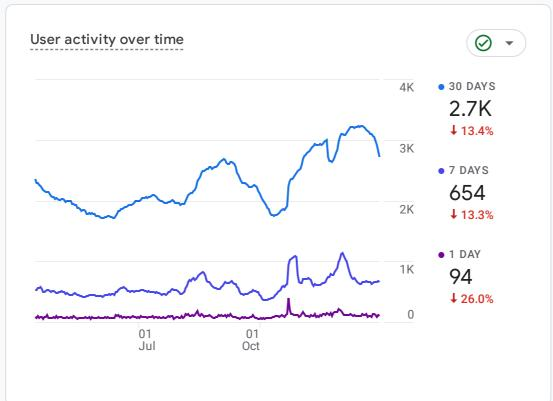
Reports snapshot









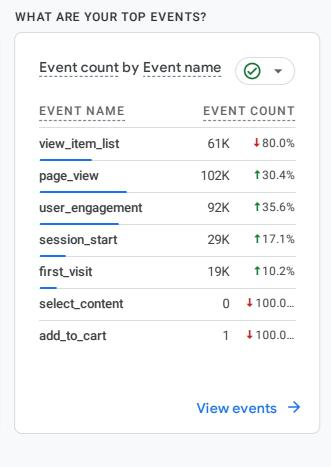


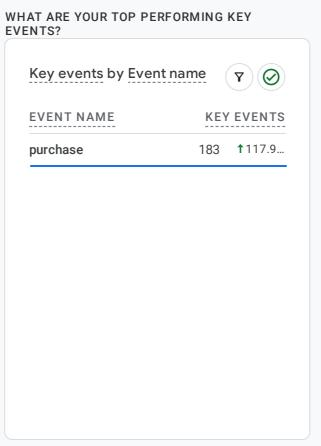


HOW WELL DO YOU RETAIN YOUR USERS?

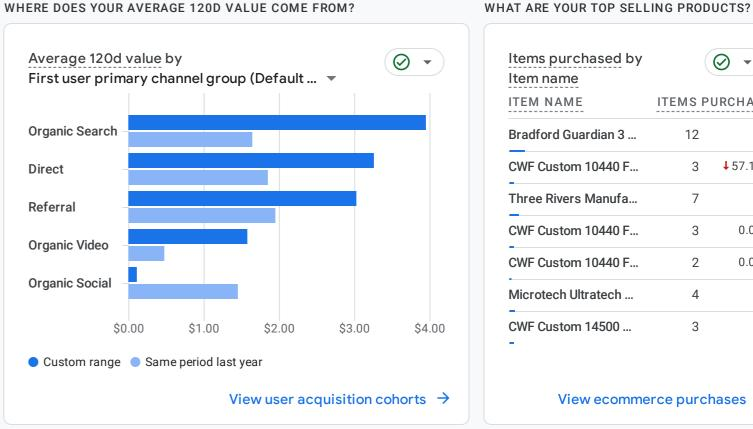
DAGE TITLE AND CORES		\/IE\\/0
PAGE TITLE AND SCREEN		VIEWS
Shop Knives Online Knife Re	12K	† 38.2%
Folding Knives - DNK Knives	3.7K	↓8.8%
Shop by Brand - DNK Knives	4.5K	† 51.7%
Cart - DNK Knives	2.6K	† 10.3%
Jack Wolf Knives - DNK Knives	1.9K	↓28.2%
Knives Made in America - DN	2.3K	† 17.6%
Shop Entire Store - DNK Knives	2.9K	† 171.8%

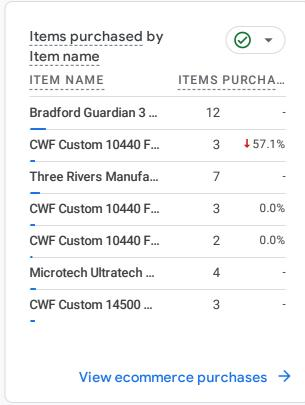
WHICH DAGES AND SCREENS GET THE MOST VIEWS?





HOW ARE ACTIVE USERS TRENDING?





HOW DOES ACTIVITY ON YOUR PLATFORMS COMPARE?

